The Exolith Lab

Developing a Large-Scale Lunar Regolith Test Bin with Gravity Offload Capabilities

What is Exolith Lab?

- Exolith provides the space industry with Lunar, Martian, and Asteroid surface analogs
 - Also called "regolith simulants"
 - Working with companies like SpaceX, Blue Origin, NASA, ESA, and JAXA
- Part of the Florida Space Institute and CLASS
 - Under the University of Central Florida








Lunar Regolith

- Two regions of regolith on the Moon
 - Lunar Highlands make up 85% of the lunar surface
 - Lunar Mare makes up only 15% of the surface
- Highlands is primarily Feldspar
 - Most abundant mineral on Earth
- Mare is primarily Basalt
 - Igneous rock formed by volcanic processes



Geological Regions of Moon



Standard Lunar Simulants

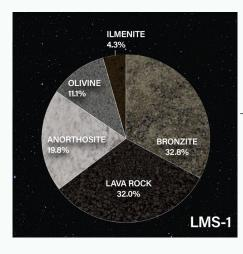
- Lunar Highlands Simulant (LHS-1)
 - Based on Apollo 16 data
 - Mean particle size of 80 microns
 - Used for many of the upcoming lunar missions
- Lunar Mare Simulant (LMS-1)
 - \circ Based on the other Apollo data
 - Mean particle size of 91 microns
 - Useful due to higher Iron content












Specialized Lunar Simulants

- Lunar Dust Simulants (LHS-1D and LMS-1D)
 - Maximum particle size of 35 microns
 - Used to test dust sensitive systems
- Simulated Agglutinates (LHS-1-25A)
 - Agglutinates are glassy aggregates created by micrometeorite impacts
 - The Lunar surface contains between 15-60% agglutinates







LHS-1D (top) and LHS-1-25A (bottom)

Current Regolith Bin Examples

- NASA Kennedy Space Center Swamp Works
 - 8x8m size
 - BP-1 Simulant (Lunar Mare)
- University of Alabama Astrobotics
 - Crushed Limestone
 - Hosts University of Alabama's Astrobotics team








NASA Swamp Works

UA Astrobotics

Robotics Mining Competition

- Many different Universities competing to create a Lunar excavator
 - Designed to mine for ice in the Lunar Highlands

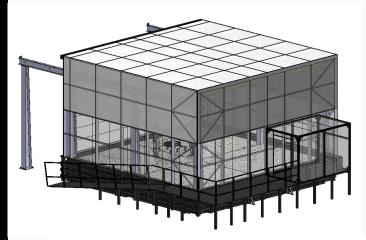




University of Iowa Lunabotics Rover

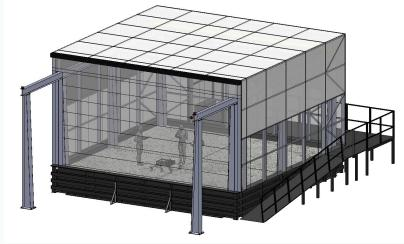
Exolith Lab Regolith Bin Design

- Creating a high fidelity Lunar Highlands test bed
 - \circ 10x10m and 1m deep
 - 130 tons of Lunar Highlands
 Simulant (LHS-2E)
 - Enclosure, two way airlock, and negative pressure mitigate dust
 - Roll up door in front of regolith bin provides access for large equipment testing



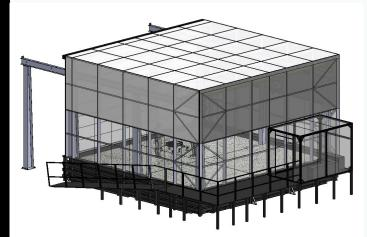


Exolith Lab's 100m³ Regolith Bin



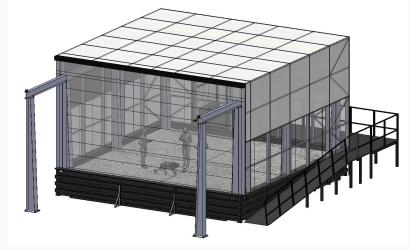
Exolith Lab Regolith Bin Testing Features

- Multiple forms of ISRU data collection are available
 - Terraforming options
 - Hills, Craters, Boulders, etc.
 - ISRU mining available
 - \circ Gravity offloading
 - Uses overhead gantry crane





Exolith Lab's 100m³ Regolith Bin



Regolith Bin as a Service

- Available to researchers starting in 2024
- Available to governmental, commercial, and educational users
- More information available at exolithlab@ucf.edu





Exolith Lab Engineering Team

Any Questions?